# **HEOL**

# **Elevated Heliport Light**

#### **Compliances:**

- ICAO: Annex 14 Volume II
- IEC: TS 61827
- **NATO**: STANAG 3619

#### Manual:

Instruction Manual UT-MT-0675



irfieldTechnology

## **Applications:**

- The HEOL fixtures are of the low intensity, omnidirectional, elevated heliport lights.
- These fixture are designed to be powered in parallel.
- The field positioning shall be in compliance with the requirements of ICAO - Annex 14 or STANAG.

#### **Characteristics:**

- Cast aluminium body, complete with E27 lampholder.
- Symmetric Fresnel clear, green or yellow lens, made of heat resistant glass fastened to the body by means of a stainless steel clamp. A silicon O-Ring between lens and body is provided for watertight with no use of any sealing.
- Cast aluminium breakable coupling which supports the fixture fastened to it by means of three screws. The coupling is provided with a yielding point and a 2" Gas male thread for a proper installation. For approach fixtures a suitable pole is placed between fixture and coupling, provided in several lengths up to 2 m
- Two cable leads or a cable lead with plug, in compliance with IEC 61823, are provided for power supply.
- A suitable grounding screw is provided.
- No optical adjustments are required after lamp or lens replacement

#### **Luminous Sources:**

- 8 W LED 230 V, E27 base , 15000 hour rated life;
- Quick relamping with no use of special tools.

#### **Power Supply:**

 Through transformer suitable for parallel circuit or directly in low voltage with no transformer use.

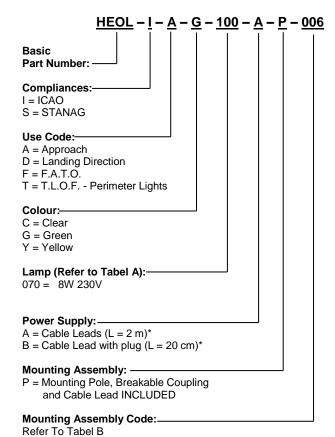
## Installation:

Fixtures equipped with breakable coupling can be screwed directly on an pipe elbow or on a tripod with three holes for pavement fastening.

Fixture can be also installed on a baseplate in compliance with FAA L-867 specification.

Tabel A – Lamp							
SPEC.	USE	COLOUR					
SPEC.		CLEAR	GREEN	YELLOW			
ICAO	F.A.T.O.	070					
ICAO	T.L.O.F.		070				
STANAG	STANAG Landing Direction			070			
STANAG	Approach	070					

#### **How To Order:**

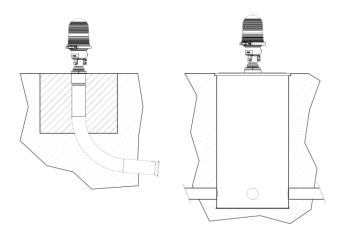


\* Exceeding over the breakable coupling.

Tabel B - Mounting Assembly				
POLE CODE	POLE LENGTH (in cm)			
001	NO POLE			
006	H min=335 mm			
050	50			
100	100			
150	150			
200	200			

The TABEL B is given as an example only. You can order mounting poles of length as you need, but considering that the available steps are of 10 cm and pole included between 10 cm and 2 m.

## **Installation:**



On a pipe elbow

On an FAA L-867 base With baseplate

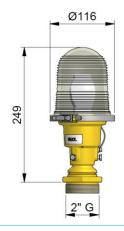
## **Renewal Parts:**



## **Accessories:**

[P/N]	Description	
013.0010	Set of two ryton rings for receptacle support inside	
	pipe elbow	
013.0008	Galvanized steel pipe elbow with upper threaded	
	end only (2" Gas)	
315.3210	Galvanized steel pipe elbow with both threaded	
	ends (2" Gas)	
152.5721	Tripod for fixture complete with ring nut 2" Gas and	
	grounding hardware	
786.1001	Ring nut 2" Gas	
011.3025	L-823 two-pole socket 1,5 m long	
315.1228	Base L-867. Class IA, size B, 24" Deep	
315.1062	Baseplate for L-867 base, size B, with 2" 11 Gas	
	thread, gasket and cable clamp	
011.1520	Transformer for parallel circuit, 100 W, 230/24V	

## **Overall Dimensions:**



[N°]	[P/N]	Description
1	155.9055	Clear lens with metallic ring and hardware
1	155.9056	Green lens with metallic ring and hardware
1	155.9057	Yellow lens with metallic ring and hardware
2	CELCL004	8W LED lamp, 230 V
4	166.4070	E27 lampholder
5	334.4175	Stainless steel clamp
6	758.2030	O-Ring foe lens
7	152.5720	Fixture body with hardware
8	303.6170	Standard breakable coupling
9	155.2504	Breakable coupling for approach fixture
10	323.2220	Cable lead with plug

## **Shipping Weight and Volumes:**

	Fixture	Fixture with breakable coupling	Fixture with pole
Weight	1,0 kg	1,3 kg	1,7 kg
Volume	0,009 m <sup>3</sup>	0,009 m <sup>3</sup>	0,009 m <sup>3</sup>

Via della Solidarietà 2/1
40056 Valsamoggia (Bologna) - Italy
Ph: +39 051 66 56 611 – www.ocem.com